# **M**O<sup>™</sup>

Breaking Down Barriers: Best Practices to Align with CMS Proposed Quality Initiatives for 2025 & Beyond

August 27, 2024

#### MRO CONFIDENTIAL AND PROPRIETARY INFORMATION

This document and its contents are a confidential communication to, and solely for the use of, the intended recipient. No part of this document may be disclosed to any third party, in any manner, without the prior written consent of MRO. VBCExhibitHall .com







Breaking Down Barriers August 27, 2024

### James Pelletier National Director Provider Quality at MRO

20+ years of experience in Healthcare IT, Population Health, Data and Analytics.

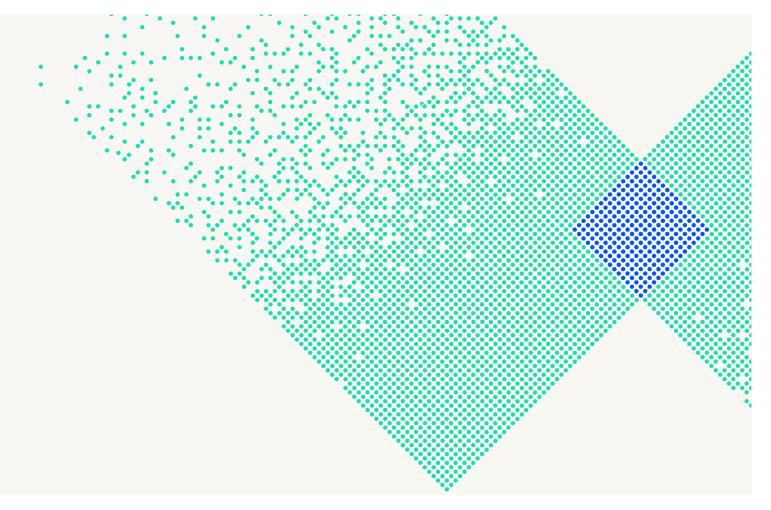
- An expert in the field of population health and healthcare technology.
- Experience working with disruptive and innovative healthcare solution companies to measurably improve care management, risk adjustment, patient engagement, and data insights.
- Wealth of experience working with Accountable Care Organizations on a variety of value-based care initiatives to improve patient outcomes and quality of care.

When James is not working, he loves the Maine outdoors, coaching hockey, and spending time with his 2 kids.



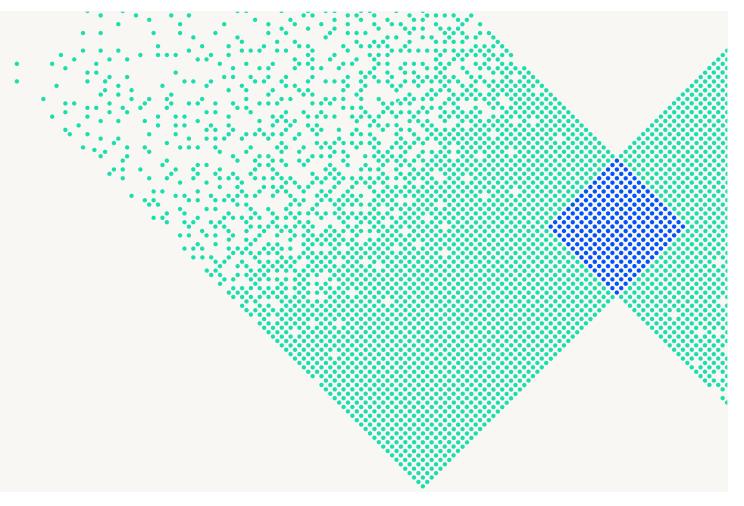


### Poll Question # 1





### Poll Question # 2

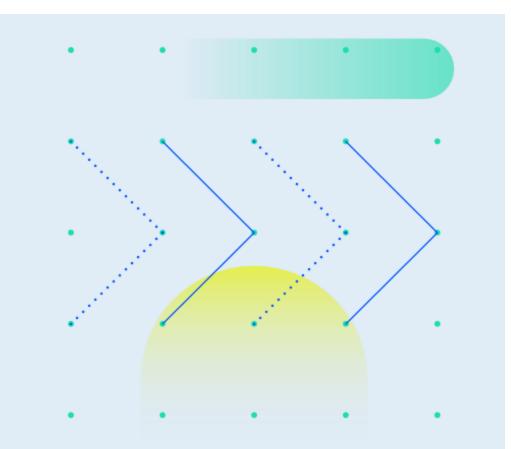






## About MRO

**Accelerating Clinical Data Exchange** 





Breaking Down Barriers August 27, 2024

### One platform. And a multitude of tailor-made solutions.



Exchange Connector Exchange Services Exchange Forms Services

Audit Manager Institutional Audit Monitor Professional Audit Monitor **CDXP** 

Clinical Data Exchange Platform



Exchange Nexus Clinical Gap Connector

ACO PerformancePathway Registry PerformancePathway Quality Analyzer Polaris Patient Reported Outcomes (PRO)



### Shaped by technology, built on service.

• •	• •	• • • • •		
• • •	•••	• • • • •	• • • • • • • •	
• •				
	•••	•••••	• • • • • • • •	






### Experience across the enterprise for quality clinical data



MRO has successfully reported quality measure results for multiple years, supporting multiple reporting pathways & is ahead of the regulations with support for reporting eCQMs for 8 of the first 11 ACOs via APP which is required for 2025.



https://mrocorp.com/blog/financial-ramifications-of-mssp-aco-reporting/

https://mrocorp.com/blog/choosing-right-qpp-reporting-method-for-mssp-acos-2025/

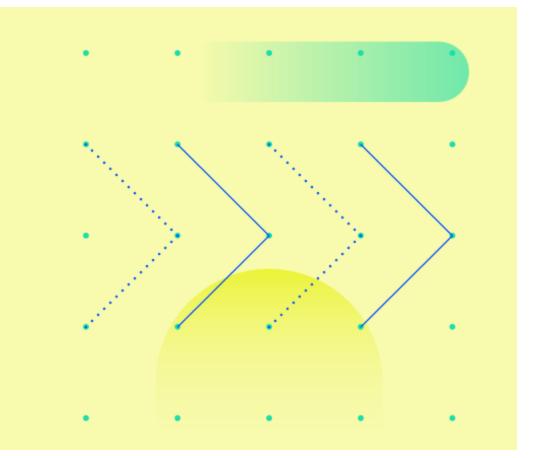
https://mrocorp.com/blog/navigating-mssp-quality-reporting/

https://mrocorp.com/blog/the-power-of-connection-how-clinical-data-registries-acos-and-payers-can-collaborate-for-value-based-care/

https://mrocorp.com/blog/the-power-of-connection-how-clinical-data-registries-acos-and-payers-can-collaborate-for-value-based-care/



# CMS Proposed Rules Impacting MSSP





#### Breaking Down Barriers August 27, 2024

### CY 2024 CMS Proposed Rule

#### **Comment Submissions to CMS due September 9, 2024**

### CY 2025 PFS Rate Setting and Conversion Factor

• Avg payment rates reduced by 2.93% in CY 2025 compared to CY 2024

### **Additional Areas for Comment include:**

- Improving ambulatory Specialty Care
- Caregiver Training Services (CTS)
- Health-Related Social Needs
- O/O E/M Visits
- Telehealth Services
- APCM
- Cardiovascular Risk Assessment and Mgmt
- Improving Global Surgery Payment Accuracy
- Behavioral Health Services
- Opioid Treatment Programs (OTPs)
- Hospital I/O E/M Add-on for Infectious Disease
- PT & OT Supervision Policy
- Cert. of Therapy Plans of Treatment

- Dental & Oral Health Services
- Drugs and Biological Products Medicare Part B
- Rural Health Clinics (RHCs) and Federally Qualified Health Centers (FQHCs)
- Clinical Lab Fee Schedule (CLFS); Revised Data Reporting Period and Phase-in Payment Reductions
- Ambulance Fee Schedule Reimbursement
- Medicare Part B Payment for Preventive Services
- Expand Colorectal Cancer Screening

12

- Medicare Prescription Drug Inflation Rebate Program
- EPCS for a Covered Part D Drug under Prescription or MA
  Prescription Drug Plan

https://www.cms.gov/newsroom/fact-sheets/calendar-year-cy-2025-medicare-physician-fee-schedule-proposed-rule



Additional Incentives for eCQM in 2025

**Complex Organization Adjustment** 

Scoring of Medicare CQMs





### Additional Quality Measures & Elimination MIPS Clinical Quality Measures Introducing the APP Plus quality measure set

- Goal: harmonize reporting across Medicaid Core Sets, the Marketplace Quality Rating System, and Medicare Advantage and Part D Star Ratings.
- Expand eight measures in 2025; 11 by 2028.

### **MIPS Clinical Quality Measures Eliminated**

- Goal: drive adoption of eCQMs
- Streamline collection types for ACOs under MSSP to align with CMS's Digital Quality Measurement (dQM) Strategic Roadmap



### Additional Incentives for eCQM in 2025

• eCQM data completeness requirements eligible for enhanced shared savings under MSSP



### Additional Incentives for eCQM in 2025

### **Complex Organization Adjustment**

• Achievement points for each eCQM meeting specified criteria





Additional Incentives for eCQM in 2025

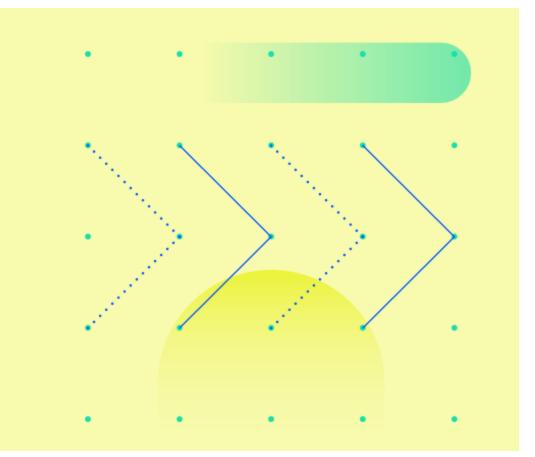
**Complex Organization Adjustment** 

### Scoring of Medicare CQMs

• Use of flat benchmarks until historical data is available to establish performance benchmarks



# Impact for Clinicians Under Traditional MIPS/MVP





Breaking Down Barriers August 27, 2024

### **Additional Proposed QPP Changes**

### **Gradual Phase-Out of MIPS**

• 6 new MVPs in PY 2025

### **Updates to Quality Measures**

- Additions, removals, and substantive changes
- Data completeness remains at 75% for 2027 and 2028

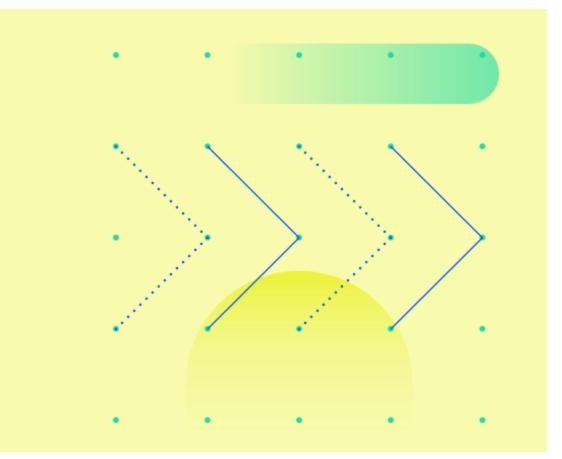
### **Improvement Activities**

• Simplify scoring and decrease burden

### **Promoting Interoperability**

- Removal of automatic reweighting for clinical social workers
- No penalty of multiple submissions in a category
  - Highest score assignment

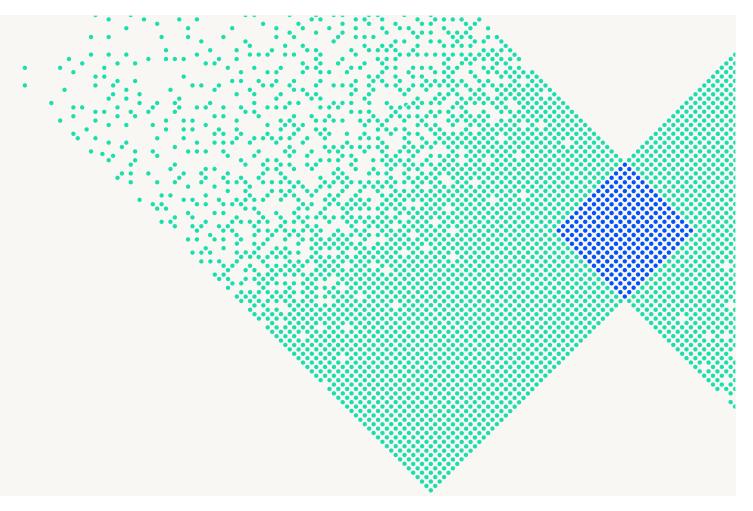
## The Path Forward





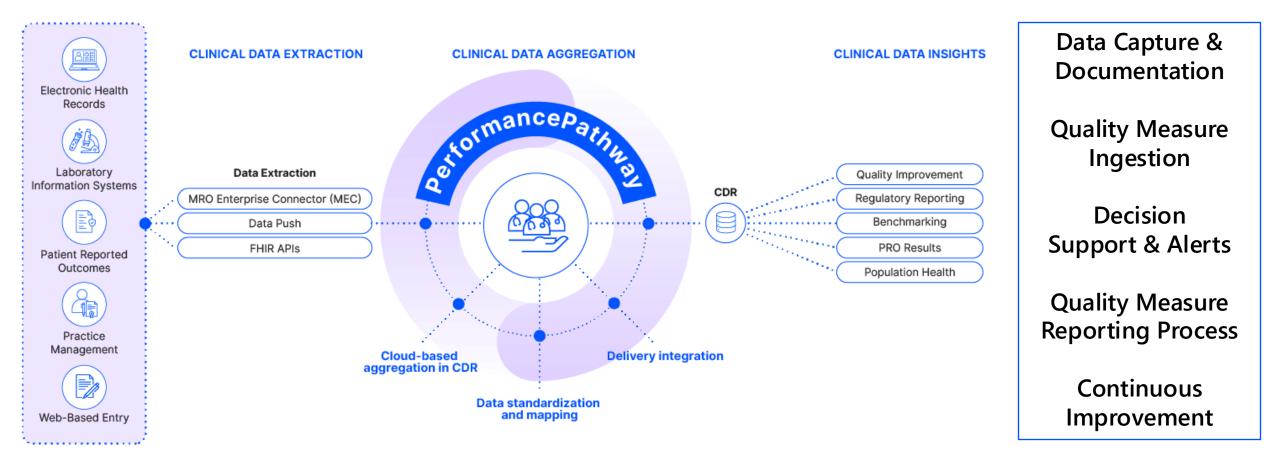
Breaking Down Barriers August 27, 2024

### Poll Question # 3





### **Understand the EHR Workflow**



### **Provider Change Management**



Alignment with Evolving Requirements



Workflow Optimization



Training and Education



Stakeholder Engagement







### **Regular Dashboard Updates**





### Visibility into current performance



### Informed Decision-Making



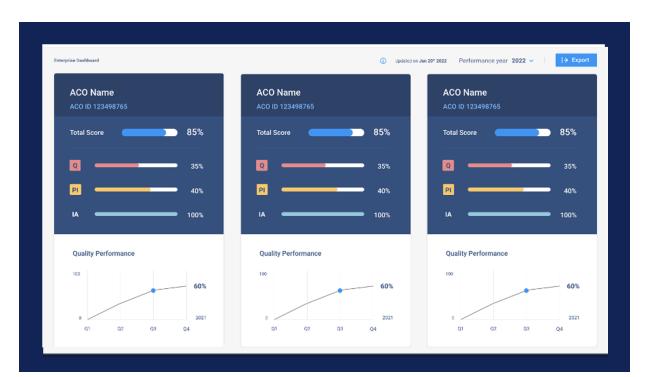
### Performance Monitoring



Transparency and Accountability



Agile Response to Changes





### Leverage Technology to Identify Gaps





### Data Aggregation and Analysis



Automated Quality Measure Calculation



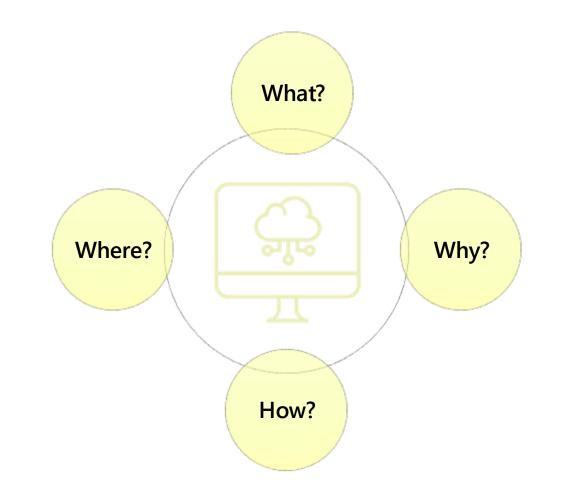
Real-time monitoring and Alerts





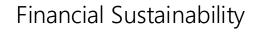


Interactive Dashboards and Reporting Tools



### **Maximize Incentives**







Reinforcement of Value-based Care



Provider Engagement and Motivation



Competitive Advantage






Long-Term Success of ACOs

mro

# Decision Criteria: Factors to consider when choosing a reporting method.

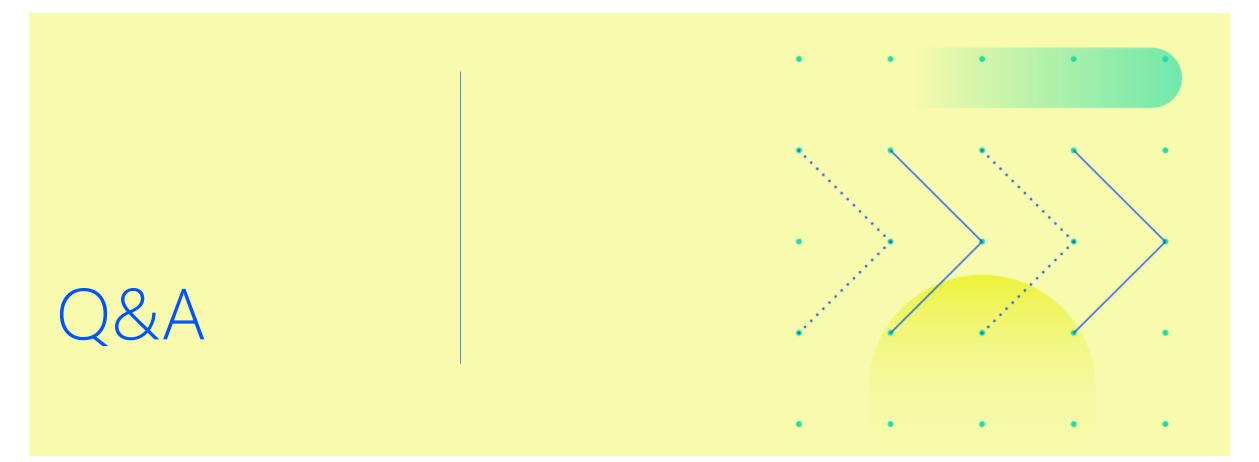




Your strategic decision should align with your organization's specific needs.

- Size of your organization, the complexity of your data systems, and your performance goals.
- Impact on Quality Reporting: How the choice affects compliance, performance metrics, and organizational goals.
- Organizational Needs: Assessing the specific needs of your organization in terms of scale, complexity, and existing infrastructure.
- Performance Goals: Aligning your choice of reporting path with organizational performance metrics and goals.








#### **ENTER BOOTH**



### Thank you!

Learn more about MRO on our website at <u>www.mrocorp.com</u>

James Pelletier National Director Provider Quality at MRO jpelletier@mrocorp.com 617-515-9190





Breaking Down Barriers August 27, 2024