

Trella HEALTH

SMARTER GROWTH. HEALTHIER OUTCOMES.



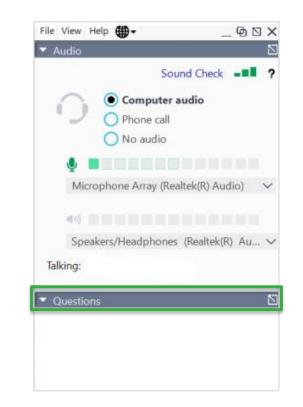
December 9, 2020

Building a Winning Network: Key Insights and Implications for ACOs

SMARTER GROWTH. HEALTHIER OUTCOMES.


Housekeeping

- Attendees are in listen-only mode
- Use the "Questions" module at the bottom of your control panel to submit a question
- We will walk through discussion items and then open it up to audience submitted questions
- We are recording the session for those unable to attend today





Speakers



Kirsten Reed Product Marketing Director Trella Health

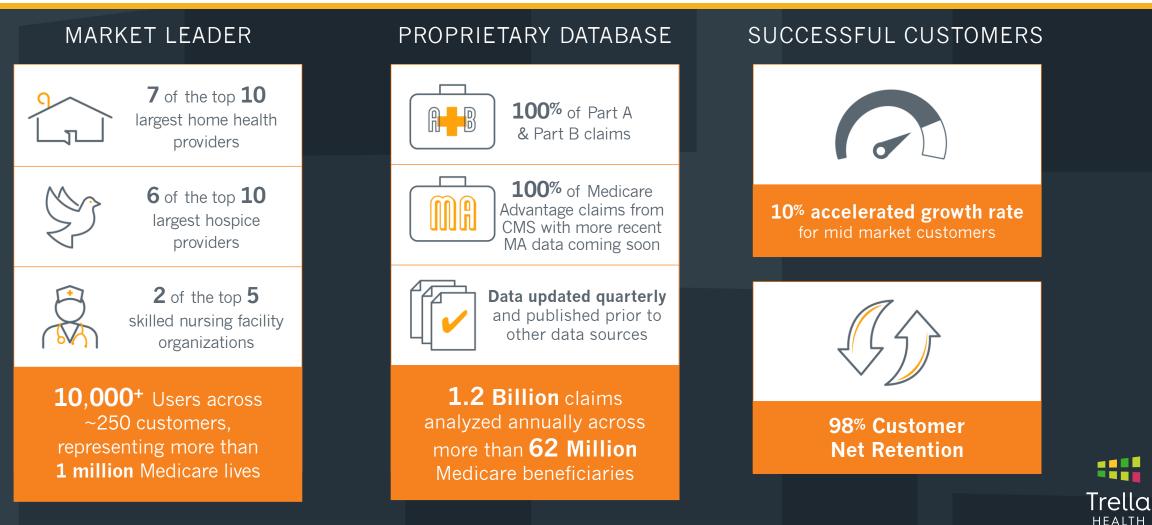


Rebecca Molesworth VP, Product Management Trella Health



About Trella Health

Performance analytics and market data to support smarter growth and healthier outcomes





- Value-based Care Pressures Forcing Focus on Network Growth
- Market Research Goals and Participant Makeup
- Key Findings and Insights
 - Top priorities for ACOs
 - The increasing importance of post-acute care partnerships
 - Tools needed to effectively build and manage a high-performing network
- Questions and Discussion



My Network My Regi	on Recor	mmended						
					*All Scilotter are based on the pass 12 months			
Performal	7		33 Risk	25 Score \$12,705 \$1,455 \$1,455 \$1,455 \$1,455 \$1,455	Hospitalization		67% A Utilization	
Hospital			Chart View	нна	AV	erage Length of Si	Chart View	
Readmit Rate	67%	67%	67%	Performance Score	67%	67%	67%	
SNF Utilization	33%	33%	33%	Risk Score	33%	33%	33%	
Total Cost of Care	\$23,705	\$23,705	\$23,705	Total Cost of Care	\$23,705	\$23,705	\$23,705	
Risk Score	80	78	74	Hospitalization Rate	80	78	74	
*All Statistics are based on the pass	12 months			Average Length of Stay	80	78	74	

At Trella Health, we're focused on helping you thrive in value-based care.

Performance visibility

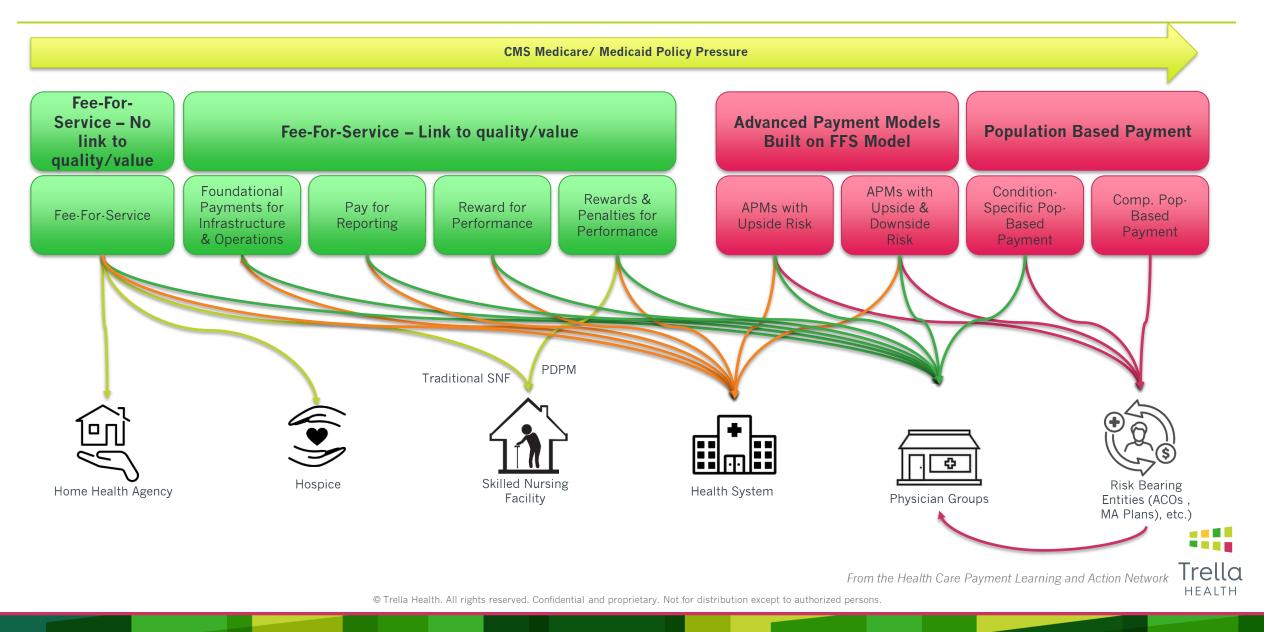


Improved outcomes

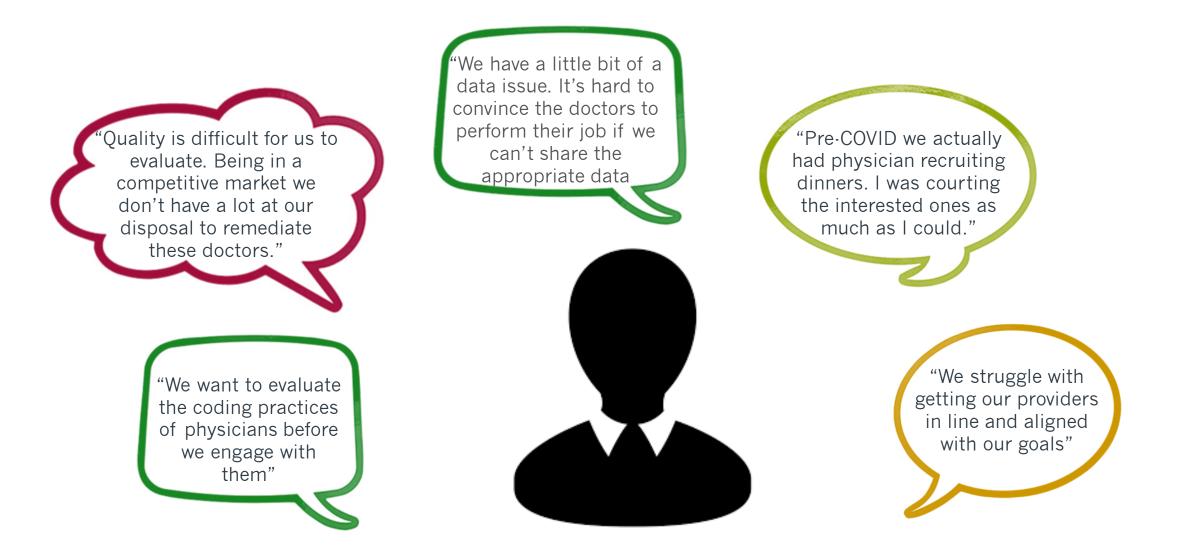
Lower costs



Provider Migration to Risk - Driving Holistic Network Development



Building A Quality Network Is Easier Said Than Done



Market Research Goals and Participant Makeup

- Trella conducted multiple market research projects to better understand:
 - Key performance drivers for ACO leaders
 - How ACOs approach building, managing, and optimizing their networks
 - How comprehensive their networks are
 - What data and tools were most critical to their success

- Respondents represented a broad cross-section of organizations based on criteria such as:
 - Payer mix
 - Total assigned beneficiaries
 - Number of ACOs
 - Hospital affiliation
 - Payment models and tracks
 - Experience with taking on risk

 Nearly 50 ACO leaders participated in a combination of in-depth web-based surveys and phone interviews



Top Priorities for ACOs

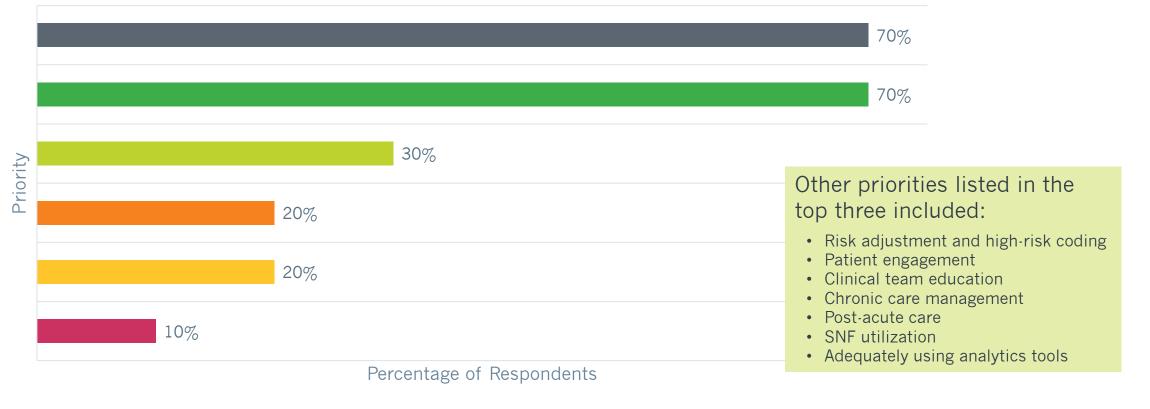


ACO Priorities

Which of the following fall into your organization's top three priorities for the next 12 months?

- Recruiting high-value physicians
- Developing a preferred provider network
- Controlling total cost of care

- Monitoring ACO targets and contractual requirements
- Improving patient outcomes
- Managing provider performance and quality



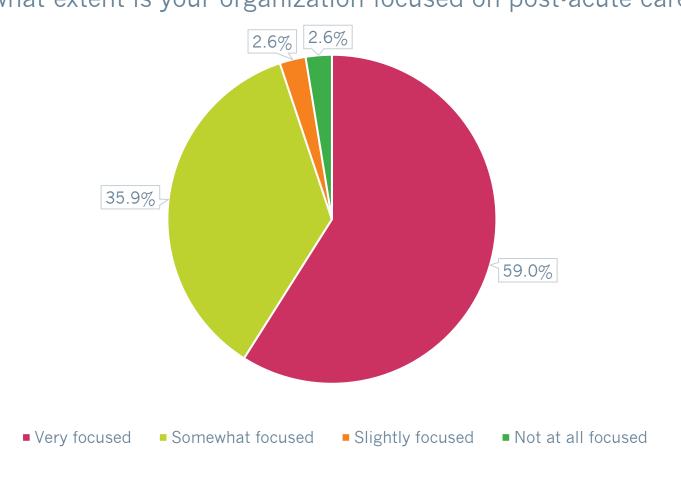
© Trella Health. All rights reserved. Confidential and proprietary. Not for distribution except to authorized persons.

Trella HEALTH

The increasing importance of postacute care partnerships



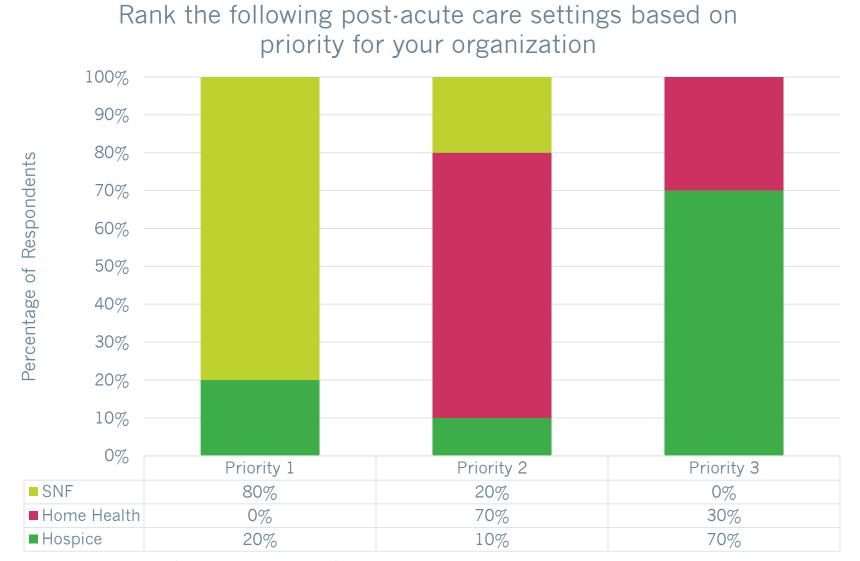
Post-Acute Care as a Focus Area



To what extent is your organization focused on post-acute care?



Post-Acute Care Setting Prioritization

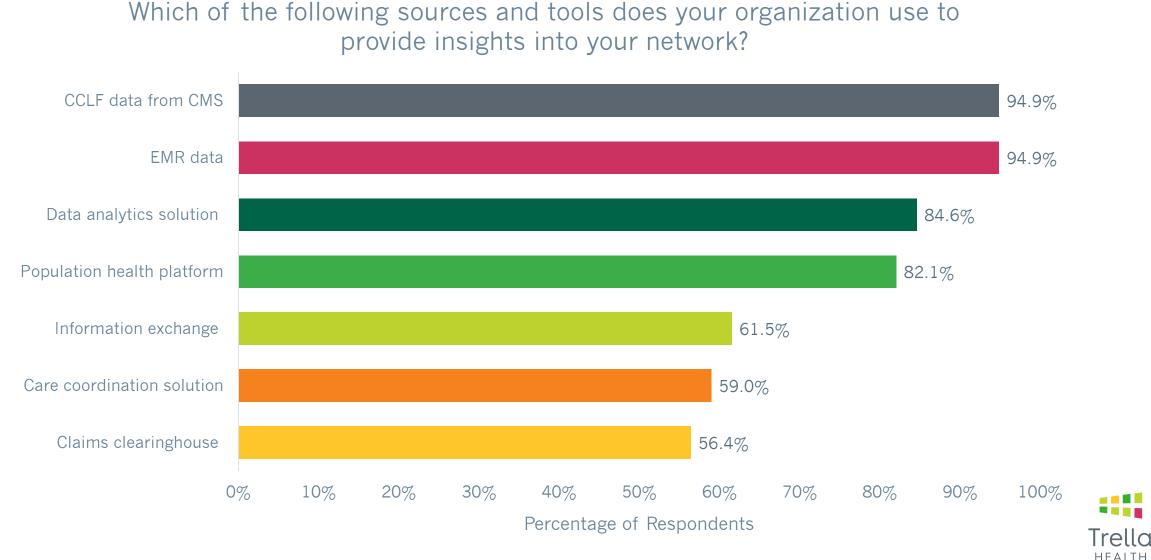




Tools needed to effectively build and manage a high-performing network



Current Sources and Tools for Network Management



© Trella Health. All rights reserved. Confidential and proprietary. Not for distribution except to authorized persons.

HEALTH

Preferred Data Sets for Analytics Solution

If evaluating a data analytics vendor, which of the following sources would you look for to be integrated into the solution? CCLF data from CMS Medicare Part C 90% All CMS provider data Medicare Part D 80% SNF Minimum Data Set 60% Medicaid 40% Home Health OASIS data 30% 70% 0% 10% 20% 30% 40% 50% 60% 80% 90% 100% Percentage of Respondents

© Trella Health. All rights reserved. Confidential and proprietary. Not for distribution except to authorized persons.

Questions and Discussion



Stop by our ACO Exhibit Hall Virtual Booth

https://www.acoexhibithall.com/vendor-booth/trella-health/population-health-ii-software-tools-data-analytics/132/







Thank You

Rebecca Molesworth VP, Product Management <u>rmolesworth@trellahealth.com</u>

Kirsten Reed Product Marketing Director <u>kreed@trellahealth.com</u>

www.trellahealth.com www.ACOExhibitHall.com



